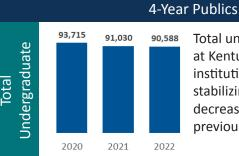
Preliminary Enrollment

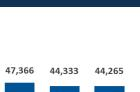
Fall 2022

The graphs below illustrate three-year preliminary* undergraduate enrollment trends, including preliminary fall 2022 data, at Kentucky's public two-year and four-year postsecondary institutions. These data reflect the enrollment volatility caused by the COVID-19 pandemic; however, there are some positive signs of recovery. For example, enrollment of URM and dual credit students grew at both KCTCS and four-year institutions between fall 2021 and fall 2022. These and other high-level takeaways are summarized below.

2-Year Publics**



Total undergraduate enrollment at Kentucky's four-year public institutions seems to be stabilizing after the pandemic, decreasing just 0.5% from the previous year.



Undergraduate

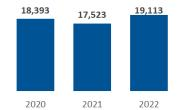
Undergradaute

Undergraduate

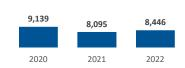
First-time

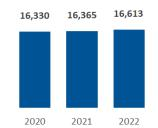
Total undergraduate enrollment across KCTCS also seems to be stabilizing, decreasing just 0.2% from fall 2021.

First-time student enrollment at four-year public institutions is rebounding, up 9.1% from last fall.

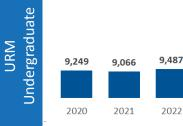


First-time student enrollment at KCTCS increased from fall 2021 to fall 2022 by 4.3%.



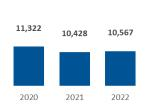


Undergraduate URM enrollment continues to grow at four-year public institutions in Kentucky, increasing 1.5% over the previous fall.

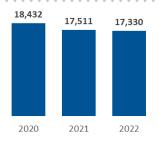


After pandemic-related declines, undergraduate URM enrollment at KCTCS increased 4.6% from fall 2021 to fall 2022.

After several years of decline, enrollment of undergraduate adult learners (ages 25-64) at Kentucky's four-year public institutions increased by 1.3% from fall 2021 following several years of declines.



Enrollment of undergraduate adult learners at KCTCS decreased just 0.7% from fall 2021 to fall 2022.



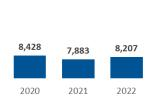
ual Cred

Undergraduate

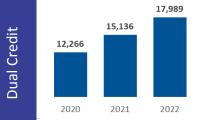
Undergraduate

Undergraduate

Adult



Dual credit enrollment is rebounding at four-year public institutions, as evidenced by a 4.1% increase over the previous year.



Dual credit enrollment at KCTCS, which offers around 70% of all dual credit opportunities in Kentucky, increased 18.9% from fall 2021 to fall 2022.





^{*} Final enrollment will be available December 1.

^{**2-}year public undergraduate counts are for credential seeking students only and may not be representative of final fall counts due to KCTCS enrollment patterns.